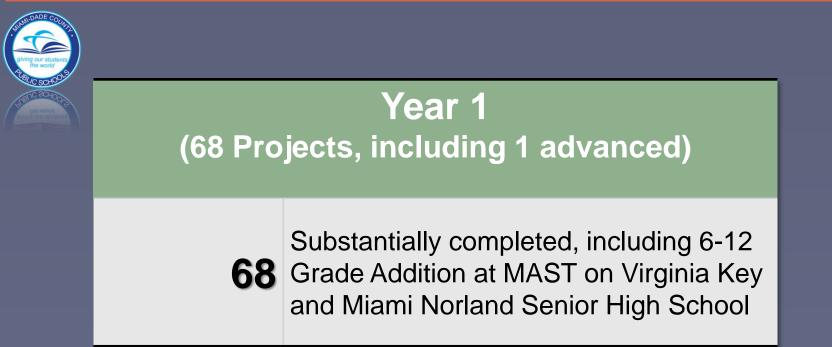


Dr. Toni Bilbao Preparatory Academy

October 24, 2017

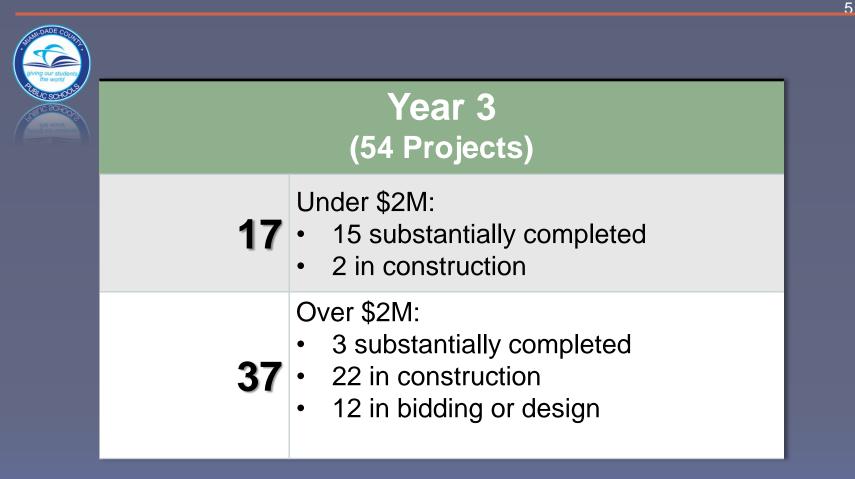


## OFFICE OF SCHOOL FACILITIES UPDATE





| r our students<br>wordd<br>Serects<br>Serects<br>Serects<br>Serects | Year 2<br>(79 Projects)   |
|---|---|
| 54  | <ul><li>Under \$1M (SBE/MBE):</li><li>50 substantially completed</li><li>4 in construction</li></ul>                |
| 9   | <ul><li>With values between \$1M and \$2M:</li><li>9 substantially completed</li></ul>                              |
| 16  | <ul> <li>Over \$2M:</li> <li>6 substantially completed</li> <li>9 in construction</li> <li>1 in planning</li> </ul> |

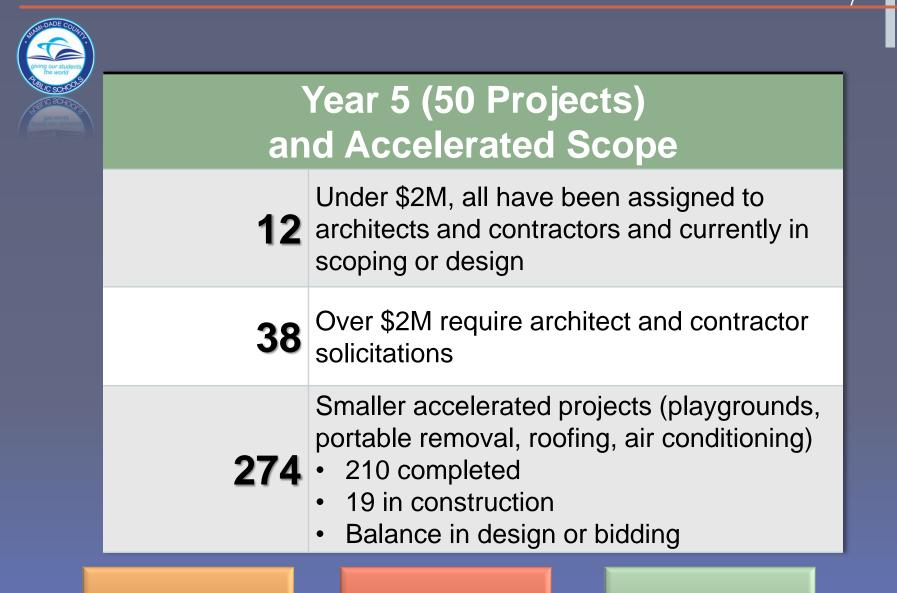










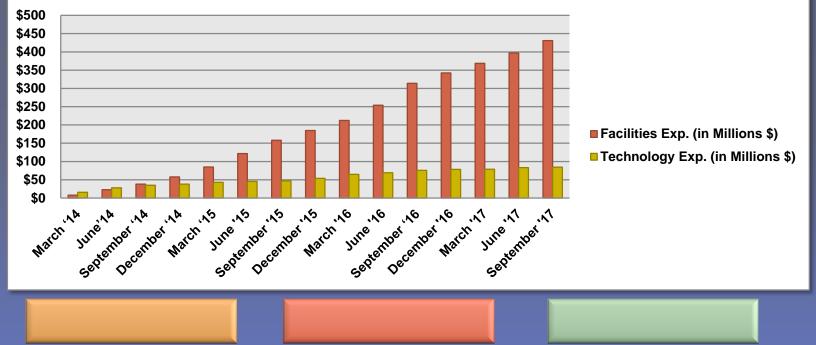


#### GOB PROJECT EXPENDITURES



| NOL | Transaction<br>Category        | March<br>'14 | June<br>'14 | Sept.<br>'14 | Dec.<br>'14 | March<br>'15 | June<br>'15 | Sept.<br>'15 | Dec.<br>'15 | March<br>'16 | Jun<br>'16 | Sept.<br>'16 | Dec.<br>'16 | March<br>'17 | June<br>'17 | Sept.<br>'17 |
|-----|--------------------------------|--------------|-------------|--------------|-------------|--------------|-------------|--------------|-------------|--------------|------------|--------------|-------------|--------------|-------------|--------------|
|     | Facilities Exp.<br>(Millions ) | \$8          | \$23        | \$38         | \$58        | \$85         | \$122       | \$158        | \$185       | \$212        | \$254      | \$295        | \$343       | \$369        | \$397       | \$431        |
|     | Technology Exp.<br>(Millions)  | \$16         | \$28        | \$35         | \$38        | \$43         | \$45        | \$47         | \$54        | \$65         | \$69       | 72           | \$78        | \$79         | \$83        | \$85         |

Expenditures thru 9/30/17

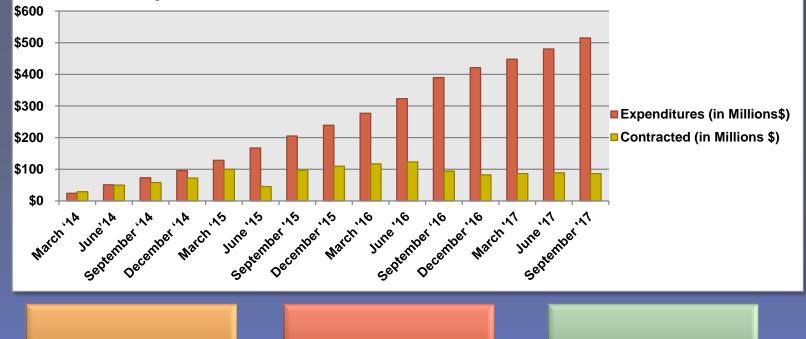


#### GOB PROJECT EXPENDITURES & CONTRACTED



| CHO | Transaction  |            |       | Sept.      |            | March      |       | -          |            |            |            | Sept.      |            | March       | June        |            |
|-----|--------------|------------|-------|------------|------------|------------|-------|------------|------------|------------|------------|------------|------------|-------------|-------------|------------|
|     | Category     | <b>'14</b> | '14   | <b>'14</b> | <b>'14</b> | <b>'15</b> | '15   | <b>'15</b> | <b>'15</b> | <b>'16</b> | <b>'16</b> | <b>'16</b> | <b>'16</b> | <b>'1</b> 7 | <b>'1</b> 7 | <b>'17</b> |
|     | Expenditures | 40         | 600   | 600        | 450        | 405        | 6400  | 6450       | 6405       | 6949       | 6054       | 6005       | <i></i>    | <i></i>     | <i>.</i>    | 6546       |
|     | (Millions )  | \$8        | \$23  | \$38       | \$58       | \$85       | \$122 | \$158      | \$185      | \$212      | \$254      | \$295      | \$421      | \$448       | \$480       | \$516      |
|     | Contracted   |            | 4.5.5 | 4.5.5      |            | 4.14       | 4     | 4          | 4          | 4          |            |            | 4.5.5      | 4.5.5       |             |            |
|     | (Millions)   | \$16       | \$28  | \$35       | \$38       | \$43       | \$45  | \$47       | \$54       | \$65       | \$69       | 72         | \$82       | \$86        | \$89        | \$86       |

#### **Expenditures and Contracted Amounts thru 9/30/17**



#### GOB Expenditures by Cost Category (as of 9/30/17)



| COST CATEGORY GROUP DESCRIPTION   | FACILITIES        | TECHNOLOGY       | TOTAL EXP.        |
|---|-------------------|------------------|-------------------|
| Construction & Preconstruction Services                                 | \$ 259,614,664.59 | \$ 5,729,331.29  | \$ 265,343,995.88 |
| Furniture Fixtures & Equipment  | \$ 3,620,895.65   | \$ 75,239,465.04 | \$ 78,860,360.69  |
| Direct Purchase of Construction Materials                               | \$ 61,111,933.37  | \$-              | \$ 61,111,933.37  |
| Architectural Engineering Services                                      | \$ 30,436,387.78  | \$ 24,182.62     | \$ 30,460,570.40  |
| Program Management Services   | \$ 21,540,204.65  | \$ 219,575.76    | \$ 21,759,780.41  |
| Abatement/Overhead  | \$ 18,621,511.39  | \$ 733,846.00    | \$ 19,355,357.39  |
| Maintenance Managed Projects  | \$ 16,186,990.03  | \$ 1,547,775.48  | \$ 17,734,765.51  |
| Building Code Compliance Services                                       | \$ 6,226,764.49   | \$ 11,009.00     | \$ 6,237,773.49   |
| GOB Financial Services  | \$ 4,593,114.93   | \$-              | \$ 4,593,114.93   |
| Builders Risk Insurance   | \$ 4,503,553.70   | \$-              | \$ 4,503,553.70   |
| Environmental Services  | \$ 1,260,374.03   | \$-              | \$ 1,260,374.03   |
| Software  | \$-               | \$ 1,209,712.24  | \$ 1,209,712.24   |
| P/A Systems Services  | \$ 1,094,727.73   | \$-              | \$ 1,094,727.73   |
| Custodial Reimbursement   | \$ 762,418.24     | \$ 20,576.12     | \$ 782,994.36     |
| Printing Services   | \$ 685,243.95     | \$ 452.02        | \$ 685,695.97     |
| Advertising   | \$ 201,896.26     | \$-              | \$ 201,896.26     |
| Miscellaneous (e.g., Fire Watch, Rekeying, Security<br>Services, Signs) | \$ 156,693.32     | \$-              | \$ 156,693.32     |
| Photography Services  | \$ 103,643.05     | \$ 168.00        | \$ 103,811.05     |
| Legal Services  | \$ 84,309.94      | \$-              | \$ 84,309.94      |
| Reimbursement   | \$ 47,807.70      | \$-              | \$ 47,807.70      |
| Utility Services  | \$ 47,173.90      | \$-              | \$ 47,173.90      |
| Estimating Services   | \$ 30,758.00      | \$-              | \$ 30,758.00      |
| Government Requirement  | \$ 909.50         | \$-              | \$ 909.50         |
| TOTAL EXPENDITURES  | \$ 430,931,976.20 | \$84,736,093.57  | \$ 515,668,069.77 |

#### GOB Expenditures - Summary (as of 9/30/17)



| Summary of Expenditures by Cost Category |    |                |      |  |  |  |  |  |
|--|----|----------------|------|--|--|--|--|--|
| Design and BCC Services                  | \$ | 36,698,343.89  | 7%   |  |  |  |  |  |
| Construction                             | Ś  | 424,145,783.18 | 82%  |  |  |  |  |  |
| Project Management                       | \$ | 41,115,137.80  | 8%   |  |  |  |  |  |
|  |    |                |      |  |  |  |  |  |
| Miscellaneous                            | \$ | 13,708,804.90  | 3%   |  |  |  |  |  |
| Total                                    | Ş  | 515,668,069.77 | 100% |  |  |  |  |  |





CONTINUED EXPANSION OF DOWNTOWN iPREP (NOW A FULLY OPERATIONAL PK-12 GRADE SCHOOL)





12



HISTORIC RESTORATION OF BUILDING 1 AT SOUTHSIDE ELEMENTARY





















<image>




RENOVATIONS AT CORAL TERRACE ELEMENTARY



















17

FREDERICK DOUGLASS ELEMENTARY REPLACEMENT
















DR. TONI BILBAO PREPARATORY ACADEMY









# GOB – Capital Plan Update

#### Impact of HB 7069 on Capital Plan



 HB 7069 adopted into law by the State Legislature during its 2017 session, includes a provision that mandates local districts to share their 1.5 mill capital outlay funding revenues with charter schools on a per FTE basis

21

 The District has estimated the potential financial impact of this law on its capital plan at approximately \$250M over the next 5 years

#### Impact of HB 7069 on Capital Plan



 While the GOB program and associated funding was not impacted, projects with mixed funding (GOB and capital outlay) were impacted

- A District assessment of options identified a onetime, non-recurring GOB funding stream made up of the following:
  - residual balances from closed or reprogrammed GOB projects,
  - unallocated GOB reserves and accrued interest, and
  - GOB premium based on confirmation by bond counsel (see next two slides)

#### **Outside Bond Counsel Opinion**



------ Original message ------From: <u>GangR@gtlaw.com</u> Date: 8/23/17 3:50 PM (GMT-05:00) To: "VU, PHONG T" <<u>pvu@dadeschools.net</u>> Cc: "Steiger, Ron Y." <<u>RSteiger@dadeschools.net</u>> Subject: RE: Exhibit A to Bond Election Resolution\_MDS.PDF

I am confirming that the premium may be spent on any project that bond proceeds may be spent, including anything on the attached project list, and, in addition, under certain circumstances, some projects not on the list. The following language comes from the referendum resolution 12-133 adopted August 15, 2012:

WHEREAS, in and by such resolution the Board proposed the issuance of bonds by the School District of Miami-Dade County, Florida (the "District"), in an aggregate amount not exceeding \$1,200,000,000 for the purpose of modernizing, constructing, acquiring, building, enlarging, furnishing or otherwise improving school buildings, including educational technology upgrades or for any other exclusive use of the public schools within the District, including therein, the projects set forth on Exhibit A attached hereto; provided if it be found at the time of construction of a project that the amounts allocated to certain of the projects described in Exhibit A are inadequate for the completion of such projects, the Board may, in its discretion, allocate additional amounts to said projects from other projects listed on Exhibit A; and if it be found at the time of the construction of the projects that less than the amounts allocated to certain of the projects, or if through unusual conditions or circumstances including changes in population, it is deemed necessary and advisable to change any of the school sites or modify, substitute or replace any of the projects described in Exhibit A, the Board may, in its discretion, make such necessary changes in site or projects on the basis of a survey of school plant needs conducted pursuant to Section 1013.31, Florida Statutes or other applicable provisions of law; and

#### **Outside Bond Counsel Opinion**



In the Master Bond Resolution that governs the entire program, Resolution 12-163, adopted December 5, 2012, "Project" is defined as follows:

24

"**Project**" shall mean the acquisition, building, enlarging, furnishing or otherwise improving of buildings and school grounds within the School District, as more particularly set forth and described in Exhibit A attached hereto, including technology implementation in schools throughout the District, provided if it be found at the time of construction of any project that the amounts allocated to certain of the projects described in Exhibit A are inadequate for the completion of such projects, the Board may, in its discretion, allocate additional amounts to said projects from other projects listed on Exhibit A; and if it be found at the time of the construction of the projects that less than the amounts allocated to certain of the projects are needed for the completion of such projects, the Board may, in its discretion, allocate the amounts so saved to other projects, or if through unusual conditions or circumstances including changes in population, it is deemed necessary and advisable to change any of the school sites or modify, substitute or replace any of the projects described in Exhibit A, the Board may, in its discretion, make such necessary changes in site or projects on the basis of a survey of school plant needs conducted pursuant to Section 1013.31, Florida Statutes or other applicable provisions of law.

#### Funding Strategy



- As a result of this strategy, funding in the amount of approximately \$85.6M was identified for (re)appropriation
- Projects in design and/or multi-phased were prioritized

| Item  | Amount           | Notes  |
|---|------------------|--|
|   |                  | Ability to use portion of one-time premium           |
| GOB Issuance Premium  | \$<br>65,000,000 | confirmed by Board's outside counsel                 |
| Undistributed GOB Reserves/Interest                                 | \$<br>6,743,709  |  |
| Balances from Closed Projects (1)                                   | \$<br>5,528,095  |  |
| Reprogram Sunny Isles Beach K-8 Addition Allocation in FY 21-22 (2) | \$<br>8,334,462  | Pending Collaboration with City of Sunny Isles Beach |
| Total   | \$<br>85,606,266 |  |

Item F-21 approved by the Board at the September 6, 2017 and which was part and parcel of the adoption of the Capital Plan provides detail on Notes (1) and (2) above and can be accessed at:

http://pdfs.dadeschools.net/Bdarch/2017/Bd090617/agenda/f21.pdf

#### **GOB** Funding Allocations



| \          |  |                 |       |
|------------|--|-----------------|-------|
|            | PROJECT                                | GOB ALLOCATION  | FY    |
| Air Base   | K-8 Center for International Education | \$1,242,000.00  | 17/18 |
| Arcola La  | kes Elem                               | \$2,423,598.00  | 17/18 |
| Bay Harb   | or Island K-8                          | \$2,000,000.00  | 17/18 |
| Benjamir   | Franklin K-8 Center                    | \$2,000,000.00  | 17/18 |
| Coconut    | Grove Elem                             | \$2,000,000.00  | 17/18 |
| Comstocl   | Elem                                   | \$1,000,000.00  | 17/18 |
| Coral Ter  | ace Elem                               | \$93,821.00     | 17/18 |
| Dr. Toni B | ilbao Prep Academy                     | \$9,000,000.00  | 19/20 |
| Former D   | oral Mid – Conversion to High School   | \$3,000,000.00  | 19/20 |
| John F. K  | ennedy Middle                          | \$1,070,941.00  | 17/18 |
| K-8 (Phas  | e 1) at SW 167 Ave and 96 St           | \$4,796,971.00  | 17/18 |
| K-8 (Phas  | e 2) at SW 167 Ave and 96 St           | \$9,000,000.00  | 20/21 |
| K-8 @ NV   | V 102 Ave and NW 77 Ter.               | \$13,190,801.00 | 17/18 |
| Kenwood    | K-8 Center                             | \$1,000,000.00  | 17/18 |
| MAST @     | FIU                                    | \$6,368,998.00  | 17/18 |
| Miami Ar   | ts Studio @ Zelda Glazer               | \$4,500,000.00  | 17/18 |
| Miami No   | orthwestern Senior                     | \$1,511,253.00  | 17/18 |
| Miami Pa   | Imetto Senior                          | \$9,000,000.00  | 17/18 |
| Norland I  | Иid                                    | \$2,000,000.00  | 17/18 |
| Norwood    | Elem                                   | \$1,000,000.00  | 17/18 |
| Ojus Elen  | 1                                      | \$407,883.00    | 17/18 |
| West Lak   | es Prep Academy                        | \$9,000,000.00  | 19/20 |
|            | TOTAL                                  | \$85,606,266.00 |       |
|            |  |                 |       |

#### Action Requested



RECEIVE THE UPDATE ON GOB PROJECT FUNDING STRATEGY AND ALLOCATIONS, AS APPROVED BY THE BOARD AT ITS SEPTEMBER 6, 2017 FINAL BUDGET HEARING





#### Mid-Point Assessment



- The District is at approximately midway through the GOB program implementation, in terms of dollars expended
- The Program's success thus far can be attributed in large part to the District's commitment to review practices and processes in place and make adjustments to further improve delivery
- Over the last few months, a number of reviews have been conducted by either the District's Office of Management and Compliance Audits or the Office of the Inspector General (OIG)

#### Mid-Point Assessment



- Some of the reviews by these two entities were initiated at the request of the Superintendent or as referrals to the OIG by District staff
- Thus far, Internal Audits has conducted or is completing the following assessments:
  - Audit of Construction Program Management Support Services Contract – December 2016
  - Audit of 65 Financially Closed Projects for Validation of Contactor Utilization – October 2017
  - Audit of 10 Financially Closed Projects On-going

#### Mid-Point Assessment



- Thus far, the OIG has released the following two assessments:
  - Final Report of Inspection of Selected Contractors' S/MBE Utilization Goals – Presented to Committee at the June 20, 2017 meeting
  - Fronting by M/WBE Electrical Subcontractor, Complete Power Systems – In progress (delivery imminent)
- The District acknowledges the value of these assessments, as reflected in its requests or referrals to these two entities, and is committed to continued refinement and strengthening of processes and practices where needed

#### Action Requested



#### SCHEDULE A SPECIAL COMMITTEE MEETING TO:

- **1.** Review of the Fourth Annual Report
- 2. Receive a presentation on the conclusions of the assessments to date, and on implemented or proposed modifications to relevant processes, practices or procedures



## Office of Economic Opportunity

#### Office Of Economic Opportunity (OEO)



#### OEO is responsible for:

- Implementing the S/MBE and M/WBE Business Enterprise Program including:
  - Certification
  - Technical Assistance and
  - Compliance

#### Office Of Economic Opportunity (OEO)



**TWO-PRONG STRATEGY** 

#### **Outreach & Certification**

 Establish a robust availability pool of certified firms and the actual utilization of the certified firms.

## Compliance & Technical Assistance

- Track, monitor and assess utilization of certified firms.
   Determine if progress is being made in the elimination of disparity and identify.
- Develop and implement programs and provide technical assistance.

#### **Determining Progress**



### Has Progress Been Made?

 Of the \$498,771,969 awarded to primes through August 2017, 8.89% has been awarded to African-American primes and 2.81% to non-minority women primes.

- Additionally, of the 34.31% awarded to certified subcontractors:
  - 9.85%, or \$49,151,116, has been awarded to African-American subcontractors;
  - 0.10%, or \$485,344, has been awarded to Asian-American subcontractors;
  - 1.13%, or \$5,611,554, has been awarded to Non-Minority Women subcontractors;
  - 0.01%, or \$51,016.67, has been awarded to Native American subcontractors; and
  - 0.53%, or \$2,630,606, has been awarded to Service Disabled Veterans.

## **Determining Progress**



## Has Progress Been Made? (continued)

- The data from Phase I of the Disparity Study period (2006-2012) highlighted that there were no M/WBE's beyond Hispanic firms receiving prime construction awards, but the current data demonstrates the following:
  - A total of 11.72%, or \$58,452,097, has been awarded to African-American, Non-Minority Women and Asian-American M/WBE certified prime firms.
  - A total of 11.62%, or \$57,929,637, has been awarded to subcontractors that are within the subgroups that previously faced disparity.
  - When the prime and subcontractor awards are compiled for African-American firms, awards total 18.74% or \$93,483,452.





## S/MBE & M/WBE Certification Program Review

## S/MBE and M/WBE Certification Program Review

39



## **Purpose for Review**

- Determine if the certification application process adhered to policy;
- Assess if certified firms' applications met the eligibility criteria for certification as set forth in Board policy;
- Assess impacts to utilization data;
- Compile a list of firms that will require further follow-up and review by OEO staff, the School Board Attorney, or the Office of the Inspector General; and
- Develop recommendations for improvement to the certification process after assessment is complete.

## S/MBE and M/WBE Certification Program Review

40



## **Results of Review**

- Overall, 224 or 91.43% of the 245 fully reviewed unique certified firms, were determined eligible for certification based on the criteria set forth and the documents available for review.
- The other 21 or 8.57% will be submitted to OEO staff for final assessment. These firms' eligibility has been referred for staff follow-up for different reasons including, but not limited to:
  - proof of citizenship;
  - proof of local place of business;
  - partial tax documentation; and
  - years in business.

### • Recommendations – Next Steps



# Compliance Program Overview

## **OEO Compliance Program**



## **Client-Based Compliance Strategy**

- Shifts in Approach (Paper vs. Online)
  - Utilization of Online Diversity Compliance System
  - Training
- Desktop Monitoring
- Site Visits
- Technical Assistance







## Online Diversity Compliance System

## Overview

The Contractor Compliance System is a web-based tool that provides:

Online S/MBE and M/WBE certification application processing and management;

ΔΔ

- Online prequalification application processing and management;
- Certified vendor outreach;
- Contract Compliance: post-award tracking and monitoring of contract information (e.g. goals, subs, payments.) that also includes subcontractor payment reporting for primes and subcontractor payment confirmation;
- Workforce Utilization: tracking and monitoring of project-specific utilization including online submission of local worker utilization;
- Payment Analysis: importing non-contract payments to identify direct certified spend in an extremely automated fashion;
- Goal Setting: Leveraging availability data to set contract-specific goals

## **Online Diversity Compliance System**





## Subcontractor Payment Reporting



## Automated Contract Compliance Process

**Prime logs into** 

secure account

### REMINDER - MWDBE Monitoring Report 12/31/2020 10/9/2016 untomer Support Logged on as: Cheis Chapman ICC Test Vendo **Subcontractor notified** 2 3

B

| To (Org. Name):<br>To (Cortact Persor):   | D'Ambra Steel Services, Inc.<br>Michelle D'Ambra                                     | Fax Number<br>Phone Number:<br>Date: | (713) 796-2692<br>(713) 796-2661<br>7/25/2005 4:09:41 AM |  |    |
|---|--|--------------------------------------|--|--|----|
| Contract Number: C<br>Audit Time Period:<br>Contract Compliane<br>837-9042<br>Reference: N/A<br>Dear: Michelle D/Ar | Clark/Mission Contractors<br>153911<br>May 2005<br>Se Officer: Janice Ruley, (E) jar | nice.ruley@cityo                     |  |  |    |
| ou have received to   | his notice because<br>R on an active City c<br>contractor's payment                  |                                      | -  |  | A. |
| 'o view the audit no<br>'o view all audit not   | tice and respond, vi<br>ices   | Ø                                    |  |  | 1  |

Prime notified by

email and/or fax

### **Subcontractor logs into** secure account

| party our distance | Concessions  |                                      |   |   |
|--------------------|--|--------------------------------------|---|---|
| In such            | Total  |                                      |   | 1   |
| CHESTS.            | Open   |                                      |   | 1   |
| ÷                  | Concession Audits  | Last 3<br>months                     | Last 6<br>months                        | Last 12<br>months   |
| tome               | Total Audits   | 1                                    | 6                                       | 12  |
|                    | Incomplete Audits *  | 2                                    | 2                                       | 12  |
| iew »              | Certifications   | Active                               | Pending                                 | Renewing  |
| earch »            | Status   | 2                                    | 9                                       | 0   |
| lessage »          | Contractor Pregualifications   |                                      |   |   |
|                    | Expired Deactivated  |                                      |   | 1   |
| ettings ==         | Utilization Plans  |                                      |   | Tutal   |
| lelp & Support »   | Pending Submission *   |                                      |   | 2   |
| ogoff              | Submitted *  |                                      |   | 1   |
|                    | Resubmitted =  |                                      |   | 1   |
|                    |  |                                      |   |   |
| Show Ad Hide Ad    | Assessed * Pending Confirmation as Subcontractor * Certification Center  a. If our firm holds cardinations on lotted halos, submit a   | request to add them to your a        | ernunt. Veu nen die                     | 13<br>0   |
| Show All Hide All  | Pending Confirmation as Subcentractor =  | request to add them to your a        | ccount. You can also                    | 2   |
| Show Ad Hide Ad    | Pending Confirmation as Subcentractor = Certification Center  A. If your firm holds certifications not listed below, submit a  | <u>request</u> to add them to your a | ccount. You can also<br>Type            | 2   |
| Show Ad Hide Ad    | Pending Confirmation as Subcertractor = Certification Center    Super Francisco Section and Issee Delive, <u>submits</u>   | <u>request</u> to add them to your a |   | g<br>a <u>dd date aierta</u> to any   |
| Store Ad Hide Ad   | Pending Conformation an Subcentractor = Certification Center   | <u>request</u> to add them to your a | Туре                                    | 0 <u>add date alerts</u> to any<br>Reneval 1  |
| Store Ad Hide Ad   | Penders Conferention as Solicentractor =<br>Certification Center<br>as 37 year free holds conference on listed below galant as<br>active conference to remind year of an upcoming remusic<br>Active Certifications<br>Card Services  | <u>request</u> to add them to your a | Type<br>MBE                             | 0 <u>add date alerts</u> to any<br>Reneval 1  |
| Store Ad Hide Ad   | Exadem Conferention as Solecentractar =     Certification Conter     A Synch from holds conferences on Intel below, <u>splant as</u> active certifications from layer and a splant age     certification to remain you dan updaming menasis     Active Certifications     City of Simolds     Garpia United Certification Pagram | <u>request</u> to add them to your a | Type<br>MBE<br>DBE                      | add date slietts to any<br>Reteval 1<br>6/15/2019   |
| Store Ad Hide Ad   | Pendies Confirmation an Subcentrador =<br>Certification Center<br>A. P. You Yon Vall's performers not tract beins, <u>painer a</u><br>Subtract entifications<br>Cry of Surcess<br>Garging Subfact Centerian Program<br>Salon Registro Nature J. Salon S. Staten  | <u>convent</u> to add them to your a | Type<br>MBE<br>DBE<br>LBE               | 0 add date silents to any<br>Renewal 1<br>6/13/2019<br>12/73/2020   |
| San Al Han Al      | Enders Confirmation an Enhanceductor * Certification Center  | e certification agency with whom     | Type<br>MEE<br>DEE<br>LEE<br>DEE<br>SEE | 0<br>add date siets to any<br>Reneval 1<br>6/15/2019<br>12/31/2020<br>30/9/3036<br>a. For all centification |

### **Prime enters payment** data for subs

C

| Ele Edit Yew Fa                                    |  |  |                |
|--|--|--|----------------|
|  | : 슈 QSearch GFavorites 중비  |  |                |
| Agbress http://127.0                               | 1.0.1/Diversity/ProntPage/DiversityMain.esp?5                      | essionED 🖌 🛛 Links 👔 HEMIG 👩 Colf 🧑 Start 🌒 SP                                   |                |
|  | Diversity Audit: Prime Con<br>Enteryour audit data for the subcont | tractor Response<br>actor in the felds below: Click <b>Review</b> when finished. | <b>()</b> HELP |
| CHARTER .  | * required entry   |  |                |
|  | Subcontractor Informatio   |  | <b>(</b> 2     |
| * * 1  | Subcontractor  | Amani Engineering, Inc.  |                |
| Duisk<br>Search: 🤭                                 | VendorNumber   | 20001649   |                |
| Home   | Contact Person   |  | A Top          |
| Views  |  |  | - 10p          |
| InfoBox (All                                       | Previous Payment Inform  | ation  | 6              |
| transactions)                                      | Displayed are the payment totals for                               | the audit period, and the total to that date.                                    |                |
| Contracts<br>Concessions                           | Total Reported Through September<br>2004                           | \$99,108.25  |                |
| Contract Audits                                    | Monthly Amount Reported for  |  |                |
| Concession Audits                                  | September 2004   | \$8.00   |                |
| Messages   |  |  | 🛆 Top          |
| Search »   | Audit Information  |  | 0              |
| Reporting Tools                                    |  | nated time period. You can attached files or add comments. If necessary,         |                |
| Contract Mgmt >>                                   | Amount Paid For October 2004 (5)                                   |  |                |
| Concession Mgmt »                                  | Attach File(s)   | Attach File  |                |
| Tools »  |  | Charles I I I  |                |
| Message +  | Comments   |  | *              |
| Edit Settings »                                    |  |  |                |
| Help & Support »                                   |  |  |                |
| System »   |  |  |                |
| Logoff   |  |  |                |
| Show All Hide All                                  |  |  |                |
| Legged on an<br>Houston Admin&,<br>Dity of Houston | -  |  |                |
| <ul> <li>The B2Gnow System, @</li> </ul>           | 2008-2005  |  | Internet       |

### **Subcontractor confirms** or rejects payment data

| Ele Edit Yew Fgyori                                | 3 @Search @Favorites @Heda   | a   |
|--|--|---|
|  |  | Inis CHONS COLUMN CONT  |
|  | Contra metho can a dialan can and can can a service                    |   |
|  | Audit Information  |   |
|  |  | rime contractor and either confirm or reject the amount. If you reject the amount, you must ent<br>e comments field. You may attach a file, if necessary.   |
| C. ALLER   |  | reen received for this contract ONLY when the last payment has been received by you. If you<br>received, you will not be included on any further audits, and the prime will may end your<br>rou selected. |
| 🌩 👄 🔁 🎿  | Amount Reported by Prime Contractor<br>for October 2004 as Paid to You | \$2,000.00  |
| Search:  | Confirm Reported Amount? *   | C Yes - the amount reported by the prime contractor as paid to us is correct.   |
| Home   |  | C No - the amount reported by the prime contractor as paid to us is not correct.  |
| View »   |  | Enter the amount you actually received from the prime contractor  |
| InfoBox (All<br>transactions)                      |  | in October 2004: \$   |
| Contracta  | Final Payment? *   | C No - our work on this contract continues.   |
| Concessions  |  | C Yes - this is our last payment for this contract.   |
| Contract Audits                                    |  | C NIA - we have not begun work on this project or we have not been paid yet for our work.   |
| Concession Audits<br>Messages                      | Is Prime Withholding Retainage? *                                      | C No<br>C Yes   |
| Search a   |  | C Yes<br>How much retainage is being withheld? \$   |
| Proorting Tools                                    |  | When do you expect to receive it?   |
| Contract Mant »                                    |  | When do you expect to receive it?   |
| Concession Marnt =                                 | Attach File(s)   | Attach File   |
| Tools »  | Comments   | ¥   |
| Message #  |  |   |
| Edit Settings »                                    |  |   |
| Help & Support +                                   |  |   |
| System »   |  |   |
| Loooff   |  |   |
| Show All Hide All                                  |  |   |
| Logged on an<br>Houston Admint,<br>City of Houston |  |   |
| The 62Gnow System, () 20                           |  | Internet  |

## Online Diversity Compliance System

48



## **Next Steps**

- Focus on expanding vendor responsiveness with contract compliance and workforce utilization modules
- Ensure adequate promotion of existing functionality
- Expand M-DCPS staff training and access to system

## GOB 2017 MEETING DATE - REMINDER



## Next 2017 Committee Meeting:

### Tuesday, December 12, 2017



49



## Tour of Dr. Toni Bilbao Preparatory Academy

