


21st Century Schools Bond Advisory Committee

March 6, 2018



UPDATE ON GOB PROGRAM



Year 1 (68 Projects, including 1 advanced)

68 Substantially completed, including 6-12Grade Addition at MAST on Virginia Key and Miami Norland Senior High School

Year 2 (79 Projects)							
54	Under \$1M (SBE/MBE): All substantially completed 						
9	With values between \$1M and \$2M:All substantially completed						
16	Over \$2M: 8 substantially completed 8 in construction 						



Year 3 (54 Projects)							
17	Under \$2M:16 substantially completed1 in construction						
37	 Over \$2M: 8 substantially completed Balance in construction/bidding or design 						



Year 4 (50 Projects)							
18	With values between \$1M and \$2M: 11 in design/pre-construction 						
32	 Over \$2M: 19 in design Balance require architect and contractor commissioning (competitive solicitations ongoing) Balance in planning or AE/CM selection stage 						



Year 5 (50 Projects) and Accelerated Scope							
12	Under \$2M, all have been assigned to architects and contractors and currently in scoping or design						
38	Over \$2M require architect and contractor solicitations with 2 in design						
285	 Smaller accelerated projects (playgrounds, portable removal, roofing, air conditioning) 225 completed 17 in construction Balance in design or bidding 						

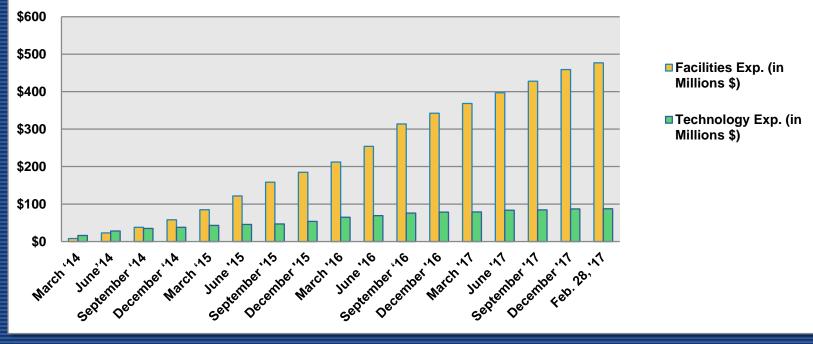


7

GOB - PROJECT EXPENDITURES

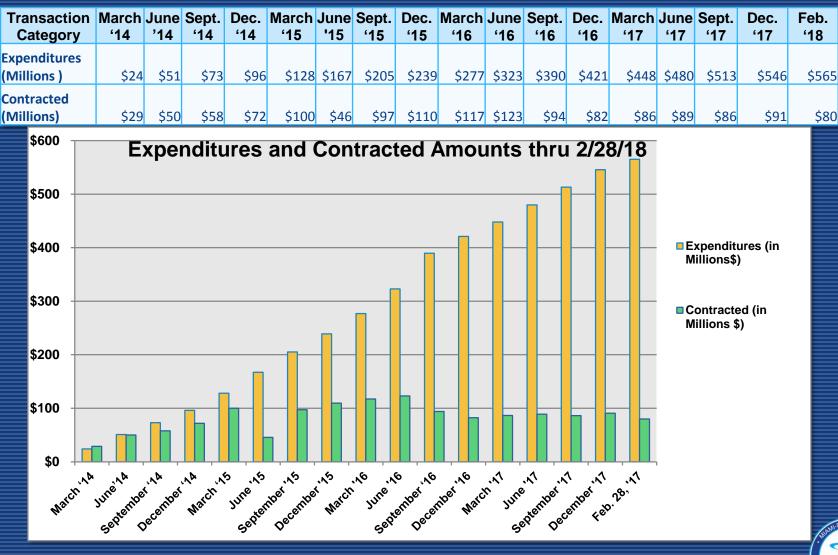
Transaction Category	March '14	June '14	Sept. '14	Dec. '14	March '15	June '15	Sept. '15	Dec. '15	March '16	June '16	Sept. '16	Dec. '16	March '17	June '17	Sept. '17	Dec. '17	Feb. '18
Facilities Exp. (Millions)	\$8	\$23	\$38	\$58	\$85	\$122	\$158	\$185	\$212	\$254	\$295	\$343	\$369	\$397	\$431	\$459	\$477
Technology Exp. (Millions)	\$16	\$28	\$35	\$38	\$43	\$45	\$47	\$54	\$65	\$69	\$72	\$78	\$79	\$83	\$85	\$87	\$88

Expenditures thru 2/28/18





GOB - PROJECT EXP. AND CONTRACTED



Children and the state of the s

QUARTERLY EXPENDITURE REPORTS

- Starting with Q4 of calendar year 2017, detailed expenditure reports have begun to be distributed to the Board
- In addition to transmittal to the Board, the reports will also be posted on the GOB website
- The reports present expenditure data in a number of different ways:
 - By cost category groups
 - By vendor (entities paid directly by the District, i.e. primes and suppliers)
 - By Board member district, further broken down by school, project number and cost category



EXPENDITURE REPORT BY COST CATEGORY

GOB Expenditures by Cost Category Groups through December 31, 2017							
Cost Category Group Description		Facilities		Technology		Total Expenditures	
Construction & Preconstruction Services	\$	276,389,301.88	\$	5,964,531.59	\$	282,353,833.47	
Furniture Fixtures & Equipment	\$	4,039,283.39	\$	77,525,686.27	\$	81,564,969.66	
Direct Purchase of Construction Materials	\$	64,432,640.54	\$	-	\$	64,432,640.54	
Architectural Engineering Services	\$	32,460,008.45	\$	24,182.62	\$	32,484,191.07	
Program Management Services	\$	23,549,284.23	\$	219,575.76	\$	23,768,859.99	
Maintenance Managed Projects	\$	18,006,568.25	\$	1,547,775.48	\$	19,554,343.73	
Abatement/Overhead	\$	18,621,511.39	\$	733,846.00	\$	19,355,357.39	
Building Code Compliance Services	\$	6,797,463.83	\$	11,009.00	\$	6,808,472.83	
GOB Financial Services	\$	4,593,406.93	\$	-	\$	4,593,406.93	
Builders Risk Insurance	\$	4,503,553.70	\$	-	\$	4,503,553.70	
P/A Systems Services	\$	1,449,902.05	\$	-	\$	1,449,902.05	
Environmental Services	\$	1,409,161.91	\$	-	\$	1,409,161.91	
Software	\$	-	\$	1,209,712.24	\$	1,209,712.24	
Custodial Reimbursement	\$	818,660.02	\$	20,576.12	\$	839,236.14	
Printing Services	\$	708,301.00	\$	452.02	\$	708,753.02	
Advertising	\$	231,402.69	\$	-	\$	231,402.69	
Miscellaneous (e.g., Fire Watch, Rekeying, Security Services, Signs)	\$	173,384.38	\$	-	\$	173,384.38	
Photography Services	\$	105,153.55	\$	168.00	\$	105,321.55	
Legal Services	\$	85,407.44	\$	-	\$	85,407.44	
Reimbursement	\$	49,067.70	\$	-	\$	49,067.70	
Utility Services	\$	47,173.90	\$	-	\$	47,173.90	
Estimating Services	\$	30,758.00	\$	-	\$	30,758.00	
Government Requirement	\$	1,299.00	\$	-	\$	1,299.00	
TOTAL	\$	458,502,694.23	\$	87,257,515.10	\$	545,760,209.33	



EXPENDITURE REPORT BY VENDOR (SAMPLE)

GOB Expenditures by Vendor through December 31, 2017

Vendor	Total Expenditures
A & B HARDWARE/LUMBER INC	\$ 937.84
A AFFORDABLE CARPET	\$ 49,271.26
A AND B PIPE & SUPPLY CO	\$ 7,691.36
A. FALERO TRUCKING, INC.	\$ 45,079.50
AAA AUTOMATED DOOR REPAIR INC	\$ 8,581.74
AAA FLAG & BANNER MFG CO	\$ 9,070.74
ABC IMAGING INC	\$ 11,545.60
ABC SUPPLY CO INC	\$ 44,445.89
ABI & COMPANY, INC.	\$ 207.00
ABOVE INTERIOR DISTRIBUTORS INC	127,110.52
ACAI ASSOCIATES INC	408,660.39
ACCESS BUILDERS, INC.	\$ 44,150.00
ACCO BRANDS USA LLC	6,053.96
ACCUAIR INC	8,486,453.29
ACE EDUCATIONAL SUPPLIES INC	\$ 3,975.37
ACE Flooring Systems, Inc.	\$ 8,249.45
ACE PUMP & SUPPLY	\$ 3,700.74
ACE SEWING & VACUUM CENTER	\$ 1,055.92
ACOUSTI ENGINEERING CO OF FL	\$ 84,544.02
ACTION SOD & LANDSCAPE CENTER INC	\$ 40,774.00
ACTION SUPPLY CO.	\$ 294,699.95
ADONEL CONCRETE & FNG OF SO F	\$ 858,540.00
ADVANCE SECURITY GROUP ENTERPRISE	\$ 257,989.65
ADVANCED RECREATIONAL CONCEPTS	\$ 230,008.64
AFP SCHOOL SUPPLY	\$ 1,430.69
AIRQUEST ENVIRONMENTAL. INC.	\$ 241,736.79
ALDORA ALUMINUM & GLASS	\$ 58,308.96
ALL AMERICAN PRECAST	\$ 11,654.00
ALL COUNTY MUSIC INC	\$ 11,654.00
ALL DADE LAWN MOWERS	\$ 1,295.88
ALL POINTS DESIGN CORP	\$ 86,868.00
ALL RACK & SHELVING INC	\$ 2,383.53
ALL SOUTH LIGHTNING PP CTION	\$ 12,128.81
ALL SPECIALTY SALES INC	\$ 89,515.14
ALLEGUEZ ARCHITECTURE IN	\$ 931,581.29
ALLEGGEZ ARCHITECTORE IN	\$ 38,301.00
ALLIED CONTROLS INC	\$ 91,066.38
ALLIED INTERIOR PRODUCTS	\$ 91,066.38
ALLIED INTERIOR PRODUCTS	\$ 18,980.68
ALLIED FAPER COMPANY ALM MEDIA LLC	\$ 18,980.88
AMEC FOSTER WHEELER ENVIRONMENT &	\$ 17,850.70
AMERICAN IMPACT WINDOWS	\$ 38,334.00
AMI DISTRIBUTORS INC AMION ENTERPRISE INTNL CORP	\$ 5,606.44 \$ 162,453.86
AMPCO PRODUCTS LLC	\$ 162,453.86
ANIXTER	
ANIXTER POWER SOLUTIONS LLC ARAZOZA BROTHERS CORP	\$ 558,049.36 \$ 27,571.50
ARC DOCUMENT SOLUTIONS, INC	\$ 304.30
ARCHITECT'S INTERNATIONAL	\$ 1,653,272.26
ARCHITEKNICS INC	\$ 380,068.49
AREY JONES EDUCATIONAL SOLUTIONS	\$ 1,108.00
ARGOS USA CORP	\$ 115,957.00
ARGUS LIGHTING, INC.	\$ 630.00
ARMSTRONG MEDICAL INDUSTRIES	\$ 1,552.50

GOB Expenditures by Vendor through December 31, 2017

Vendor	Total Expenditures
TROXELL COMMUNICATIONS INC	\$ 569,866.32
TRULITE GLASS & ALUMINUM SOLUTIONS	\$ 142,019.5
TURNER CONSTRUCTION COMPANY	\$ 7,631,445.45
TWC SERVICES INC	\$ 17,794.08
TYCO FIRE & SECURITY	\$ 854,757.16
U.S. BANK NATIONAL ASSOCIATION	\$ 1,000.00
UNION METAL CORPORATION	\$ 32,045.00
UNIQUE CONSTRUCTION, INC.	143,087.63
UNITECH BUILDERS CORP	9,806,496.77
UNITED ARCHITECTS INC	90,652.94
UNITED DATA TECHNOLOGIES INC	5 46,232,883.59
UNITED REFRIGERATION INC - #61	\$ 5,561.88
URS CORPORATION SOUTHERN	\$ 232,316.48
US IMPACT SYSTEMS, INC.	\$ 182,657.75
USA Sheet Metal Inc	\$ 6,000.00
V & P CARPET SUPPLIES INC	\$ 3,656.40
VALLEY JOIST	\$ 60,027.20
VEITIA PADRON INC	\$ 15,420,007.28
VENTURE LOGISTICS	\$ 262,498.10
VIRCO MFG CORP	\$ 172,022.89
VULCRAFT DIVISION OF NUCOR COR	\$ 47,725.00
WARDS NATURAL SCIENCE EST LLC	\$ 657.3
WAUSAU TILE INC	\$ 150,932.8
WDR TECHNOLOGY	\$ 7,370.5
WEATHERTROL MAINTENANCE CORP.	\$ 104,754.2
WENGER CORPORATION	\$ 44,461.6
WHITE ROCK QUARRIES	\$ 194,140.3
WHITLOCK	\$ 1,082,974.27
WINDSTREAM COMMUNICATIONS INC	\$ 442,542.20
WITHERS/SUDDATH RELOCATION SYSTEMS	\$ 126,887.5
WOLFBERG/ALVAREZ & NERS	\$ 2,114,673.4
WORLD ELECTRIC SUPPLY IN	\$ 534,125.74
WORTHINGTON DIRECT	\$ 1,841.11
WSP USA INC.	\$ 196,772.70
XEROX AUDIO VISUAL SOLUTIONS	\$ 607,009.80
XGRASS INC	\$ 9,800.0
XPERT ELEVATOR SERVICES INC	\$ 109,406.90
YKK AP AMERICA INC	\$ 168,017.0
ZIPP SPORTING GOODS	\$ 269.80
ZYSCOVICH INC	\$ 2,669,673.88
Total Expenditures	\$ 545,760,209.33



EXPENDITURE REPORT BY BOARD DISTRICT, SCHOOL, PROJECT # AND COST CATEGORY (SAMPLE)

GOB Expenditures by Location & Project through December 31, 2017-District 2

ojects	Tot	al Expenditure
Abatement/Overhead	\$	1,376.48
Maintenance Managed Projects	\$	22,857.20
01433103	\$	11,984.32
Abatement/Overhead	\$	476.63
Architectural Engineering Services	\$	8,626.46
Building Code Compliance Services	\$	445.50
Maintenance Managed Projects	\$	2,435.73
01545900	\$	11,598.82
Abatement/Overhead	\$	658.82
Maintenance Managed Projects	\$	10,940.00
01612400	\$	10,403.45
Construction & Preconstruction Services	\$	756.97
Furniture Fixtures & Equipment	\$	9,646.48
1361	\$	7,876,108.31
FREDERICK DOUGLASS ELEMENTARY		
01138500	\$	7,803,181.33
Abatement/Overhead	\$	191,916.00
Advertising	\$	11,465.15
Architectural Engineering Services	\$	376,555.52
Builders Risk Insurance	\$	57,064.58
Building Code Compliance Services	\$	48,353.80
Construction & Preconstruction Services	S	5,281,750.81
Direct Purchase of Construction Materials	\$	1,475,340.43
Environmental Services	\$	32,838.43
Furniture Fixtures & Equipment	\$	21,594.50
Government Requirement	\$	266.50
Legal Services	\$	1,363.10
Maintenance Managed Projects	\$	49,489.14
Miscellaneous (e.g., Fire Watch, Rekeying, Security Services, Signs)	\$	29,410.0
Photography Services	\$	8,621.5
Printing Services	\$	5,953.29
Program Management Services	\$	200,390.30
Utility Services	\$	10,808.14
01138501	\$	48,407.50
Abatement/Overhead	\$	2,749.50
Maintenance Managed Projects	\$	45,658.00
01138502	\$	24,519.42
Maintenance Managed Projects	\$	24,519.42
1401	\$	427,363.60
CHARLES R. DREW K-8 CENTER		
01528200	\$	163,022.65
Abatement/Overhead	\$	4,576.65
Builders Risk Insurance	\$	20,469.92
Photography Services	\$	1,590.00



Page 4 of 30





This topic was included on the agenda at the request of Vice-Chair Lerner in the aftermath of the Broward school incident

In preparation for the discussion, the District thought it important to review with the Committee the type of building improvements typically included in projects being implemented under the GOB program



 As previously discussed and showcased, building renovations typically address critical priorities, namely:

- building envelope protection (e.g. new impact resistant windows and doors, elimination of window A/C units)
- new or significantly upgraded P.A. and fire alarm systems, critical in the event of an emergency, and many of which installations were and continue to be accelerated scope

security camera system improvements



While it is difficult to plan for every possible eventuality, and events such as the one in Broward are usually the result of many different factors that transcend facility characteristics, additional measures are under consideration, including:

- reducing points of access
- exploring alternative door hardware and locking mechanisms
- reviewing fire alarm systems and response protocols




 The State is considering measures as part of the 2018 legislative process to improve school safety

Of the areas under consideration, including possible funding, two directly relate to school based safety:

increased school police presence, and
infrastructure improvements

 Additional information should be available within the coming week





ADDITIONAL GOB AUDITS



- As noted at the December Committee meeting, the District's Office of Management and Compliance Audits has completed two audits:
 - Audit of Construction Program Management Support Services Contract – Presented to the Board at December 14, 2016 meeting, and
 - Audit of 65 Financially Closed Projects for Validation of Contactor Utilization – Presented to the Board at November 15, 2017 meeting



- An additional Audit of 10 Completed Projects is being finalized
- Two other Audits (noted below) have just started:
 - Audit of GOB Project Contingencies and Allowances in Selected Projects, and
 - Audit of GOB Expenditures in three cost categories for selected projects:
 - Advertising
 - Legal
 - GOB Financial Services



- As reported at the last Committee meeting, out of the various audits and assessments conducted one area of operation merited immediate attention for strengthening of current procedures
- That area dealt with requests for sub-contractor substitutions initiated by primes, and the ensuing action on such requests by the District, including formal documentation




- As a follow-up to that discussion, the District developed a tighter process to handle subcontractor substitutions
- That process now includes submittal and execution of a substitution form by the prime, and subsequent review and approval (or disapproval) by the District, prior to the substitution occurring
- The process requires participation from not only Facilities but also from the OEO and from the Building Code Compliance Office



- This process improvement meets the following previously stated goals:
 - requests for substitutions will be reviewed interdepartmentally, uniformly processed and recorded;
 - approved changes will be accurately reflected in the OEO online compliance monitoring system so that both prime firms and subs can self-report and validate actual participation levels;
 - approved changes will be captured in the building permit compliance system, specifically for those disciplines that require licenses, to facilitate verification of full compliance at any given time
- The approved Form now in use was discussed and presented to the Office of the Inspector General



<u> http://forms.dadeschools.net/webpdf/7686.pdf</u>



NEXT MEETING TUESDAY, JUNE <u>26</u>, 2018

